

81

77,846 SF

400-450 KEYSTONE AVENUE, PARCEL 5 CENTERPOINT COMMERCE & TRADE PARK EAST JENKINS TOWNSHIP (PITTSTON), PA 18640

INDUSTRIAL

10-YEAR, 100% REAL ESTATE TAX ABATEMENT ON IMPROVEMENTS.

CARGE T

HIGHLY VISIBLE SITE ALONG ONE OF THE REGION'S BUSIEST HIGHWAYS, I-81

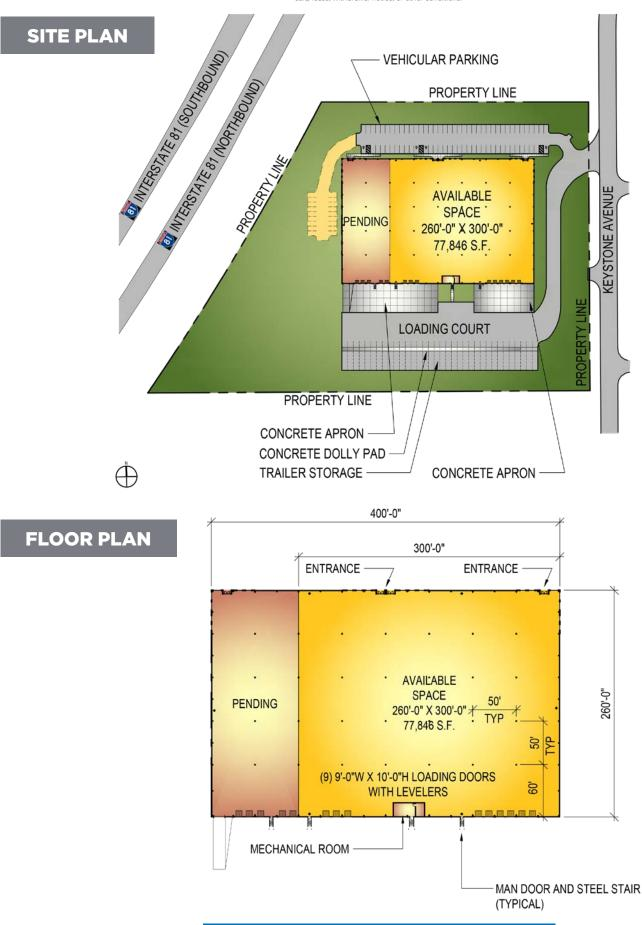
JUNE CONSTRUCTION PROGRESS PHOTOS





PLANS

Information shown is purported to be from reliable sources. No representation is made to the accuracy thereof, and is submitted subject to errors, omissions, prior sale/lease, withdrawal notice, or other conditions.



400-450 KEYSTONE AVENUE, PITTSTON, PA

FOR LEASE

SPECS

Information shown is purported to be from reliable sources. No representation is made to the accuracy thereof, and is submitted subject to errors, omissions, prior sale/lease, withdrawal notice, or other conditions.

SIZE

- AVAILABLE SPACE: 77,846 SF within a 104,000 SF building.
- ACREAGE: 10.09 acres
- BUILDING DIMENSIONS: 260'-0" (width) x 400'-0" (length)
- AVAILABLE SPACE DIMENSIONS: 260'-0" (width) x 300'-0" (length)
- Tenant space availability ranges from 25,539 SF to 77,846 SF

BUILDING CONSTRUCTION

- FLOOR: 6" thick concrete floor slab, reinforced with welded steel mats. Floor shall be treated with SpecChem siliconate sealer/densifier and E-Cure curing compound.
- ROOF: Butler Manufacturing, MR-24 standing seam.
- EXTERIOR WALLS: Architectural masonry, aluminum/glazing entrance systems and metal wall panels with insulation.
- CLEAR CEILING HEIGHT: Average structural clear height of approximately 33'-7".
- COLUMN SPACING: 50'-0" x 50'-0" bay spacing with a 60'-0" deep staging bay.
- The building shall be provided with 3'-0" high x 6'-0" wide clerestory windows.

LOADING

- Single-sided loading.
- DOCK EQUIPMENT: Nine (9) 9'-0" x 10'-0" vertical lift dock doors with vision kits by *Haas Door* or equal with 40,000 LB capacity mechanical levelers with bumpers by *Rite-Hite* or equal.
- > Drive-in doors can be added as needed.

More than 700,000 people live within 30 miles, and more than 51 million people live within 200 miles of CenterPoint Commerce & Trade Park. This 104,000 square foot high-profile industrial building is centrally located within the Scranton/Wilkes-Barre labor market. Chewy.com, Geisinger, Isuzu, Lowe's, Neiman Marcus, The Home Depot, and more have major facilities centers in CenterPoint Commerce & Trade Park.

UTILITIES

- WAREHOUSE HEATING: Energy-efficient, roof mounted Cambridge direct-fire units.
- WAREHOUSE LIGHTING: Energy-efficient LED fixtures.
- ELECTRICAL SERVICE: Electrical power available up to multiples of 4,000 Amps.
- FIRE PROTECTION: Early suppression fast response (ESFR) wet sprinkler system.
- **UTILITIES:** All utilities shall be separately metered.
- **ELECTRIC**: PPL Utilities
- **GAS**: UGI Utilities, Inc.
- WATER: Pennsylvania American Water Company
- **SEWER:** Wyoming Valley Sanitary Authority
- TELECOM: Comcast, Verizon, Frontier
 Communications, and CenturyLink serve the park.

PARKING

- Asphalt paving, including heavy duty pave at truck areas and light duty pave in vehicle parking areas.
- On-site parking for approx. (56) vehicles with future parking for up to (18) additional spaces.
- On-site trailer storage for approx. (26) trailers with 8' wide concrete dolly pad.
- 8" thick x 60' deep, reinforced concrete dock apron at loading dock with an approx. 180' total loading court depth

SITE FEATURES

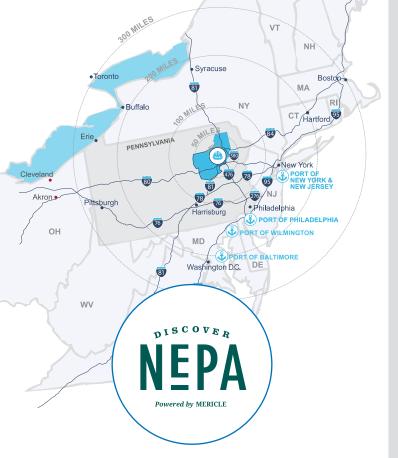
Professionally prepared & maintained landscaping.



TAX SAVINGS

Every building constructed in CenterPoint receives a 10-year, 100% real estate tax abatement on improvements via the LERTA program.

FOR LEASE



Northeastern Pennsylvania (NEPA) is close to big cities, but features affordable living, safe neighborhoods, access to recreation, and the opportunity to be heard and make a difference.

Check out **DiscoverNEPA.com** (search "Pittston") for events, shopping, dining, and many, many things to do!

Mericle is Northeastern Pennsylvania proud.

CENTRALLY LOCATED ON NORTHEASTERN PENNSYLVANIA'S I-81 CORRIDOR

DEEP WATER PORTS	PORT Philadelphia, PA New York/New Jersey Wilmington, DE Baltimore, MD	MI AWAY 120 121 132 191
TRAVEL DISTANCES	CITY Delaware Water Gap, PA Allentown, PA Morristown, NJ Philadelphia, PA Harrisburg, PA Port of Newark, NJ New York, NY Syracuse, NY Baltimore, MD Hartford, CT Washington DC Pittsburgh, PA	57 67 96 113 116 126 128 152 194 194 198 237 290
	Boston, MA	301





Mericle, a Butler Builder®, is proud to be part of a network of building professionals dedicated to providing you the best construction for your needs. BOB BESECKER, Vice President bbesecker@mericle.com

JIM HILSHER, Vice President jhilsher@mericle.com

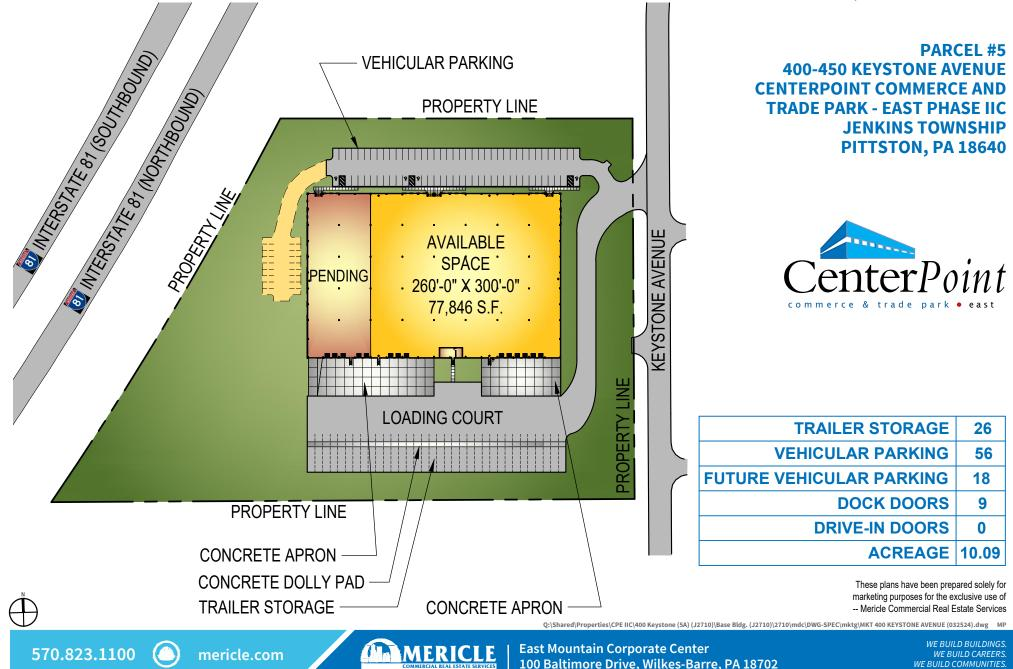
BILL JONES, Vice President bjones@mericle.com To learn more, please call one of us at 570.823.1100 to request a proposal and/or arrange a tour.

mericle.com 🛎 570.823.1100



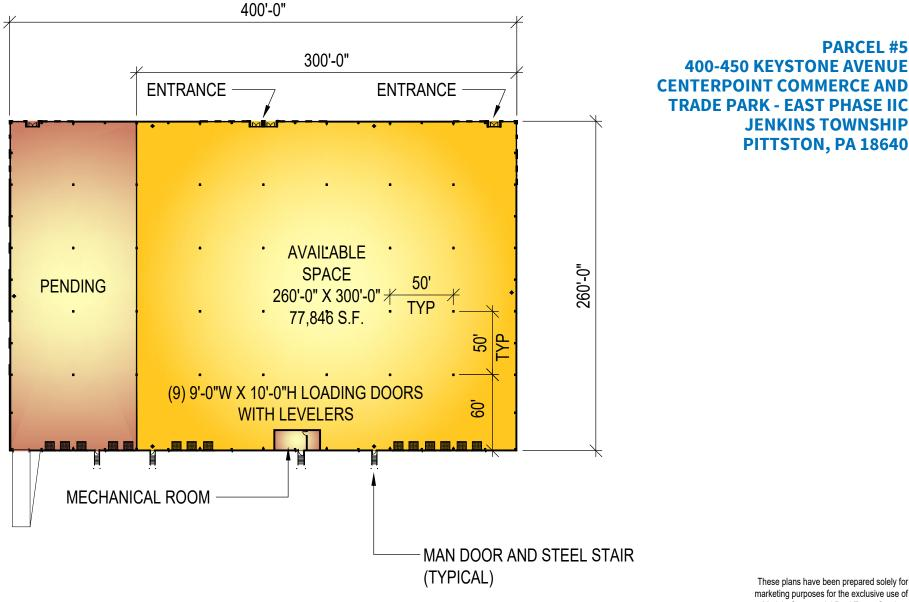
CONCEPTUAL SITE PLAN

AVAILABLE 77,846 S.F. SPACE WITHIN A PROPOSED 104,000 S.F. BUILDING



CONCEPTUAL FLOOR PLAN

AVAILABLE 77,846 S.F. SPACE WITHIN A PROPOSED 104,000 S.F. BUILDING



These plans have been prepared solely for marketing purposes for the exclusive use of -- Mericle Commercial Real Estate Services

Q:\Shared\Properties\CPE IIC\400 Keystone (5A) (J2710)\Base Bldg. (J2710)\2710\mdc\DWG-SPEC\mktg\MKT 400 KEYSTONE AVENUE (032524).dwg MP

MERICLE

570.823.1100

mericle.com

East Mountain Corporate Center 100 Baltimore Drive, Wilkes-Barre, PA 18702

WE BUILD BUILDINGS. WE BUILD CAREERS. WE BUILD COMMUNITIES.

77,846 SF

CONSTRUCTION PROGRESS JUNE 2024

400-450 KEYSTONE AVENUE, PARCEL 5 CENTERPOINT COMMERCE & TRADE PARK EAST JENKINS TOWNSHIP (PITTSTON), PA 18640

> PHOTO COLLAGE

·

FOR LEASE

FOR

LEASE





Mericle, a Butler Builder®, is proud to be part of a network of building professionals dedicated to providing you the best construction for your needs. BOB BESECKER, Vice President bbesecker@mericle.com

JIM HILSHER, *Vice President* jhilsher@mericle.com

BILL JONES, Vice President bjones@mericle.com To learn more, please call one of us at 570.823.1100 to request a proposal and/or arrange a tour.

mericle.com 🛎 570.823.1100